



Material composition

elastomer (POBE).

(NaCl).

use only.

Hydrophilic surface coating:

Polyvinyl pyrrolidone (PVP).

Catheter tube: Polyolefin-based

Water pouch: Laminate foil of

polyethylene terephthalate (PET),

aluminum and polyethylene (PE).

Sterile water with sodium chloride

Single package: Top foil: Laminate

foil of polyethylene terephthalate

LoFric Origo is for prescription

(PET) and polyethylene (PE).

Bottom foil: Polyolefin.

## The revolutionary coudé tip catheter has arrived!



#### Peel-open

**Adhesive tab** on back for reliable hanging

**Instant activation** – all it takes is a gentle squeeze to activate with the pure salt solution

Adjustable Insertion Grip for better grip and control with no need to touch the catheter tube

**Hydrophilic catheter** with Urotonic<sup>™</sup> Surface Technology for minimal friction during insertion and withdrawal

#### Intended use

LoFric<sup>®</sup> Origo<sup>™</sup> single use urinary catheter is intended for intermittent urinary catheterization.

#### Sterilization and shelf life

All catheters are sterilized by irradiation. Information about the recommended best before date is printed on the package.

#### Package

30 catheters per customer box and 4 customer boxes per transport box.

#### Product range

Reference	Туре	Length	Size
4441040	LoFric® Origo™ Coudé	16 in	FR10
4441240	LoFric® Origo™ Coudé	16 in	FR12
4441440	LoFric® Origo™ Coudé	16 in	FR14
4441640	LoFric® Origo™ Coudé	16 in	FR16
4441840	LoFric® Origo™ Coudé	16 in	FR18

Not manufactured with PVC, phthalates and natural rubber latex.

**Foldable** into handy, discreet pocket size

**Smooth eyelets** for maximum comfort

Safe catheterization in a clever package



User friendly customer box

### Instructions

#### Single use hydrophilic urinary catheter with salt solution

Start by washing your hands with soap and water.



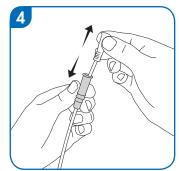
1. Gently squeeze water pouch to release the salt solution down onto the catheter and the catheter is ready to use.

# 2

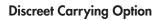
2. Pull the tab down to open.

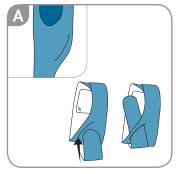


**3.** Use the adhesive tab on the reverse side to hang the product, if necessary.



- Use Insertion Grip situated below the funnel for easy no-touch insertion.
  - \* Make sure to insert the catheter with the curved tip pointing upward.





A. Fold the package and use the slit to keep the catheter folded.

#### IMPORTANT INFORMATION

This is a single use product. Once used, the surface coating will deteriorate and the catheter will no longer be sterile. Use only the salt solution included to wet the catheter. LoFric Origo must not be placed on paper or cloth as these materials can absorb the catheter's liquid coating.

